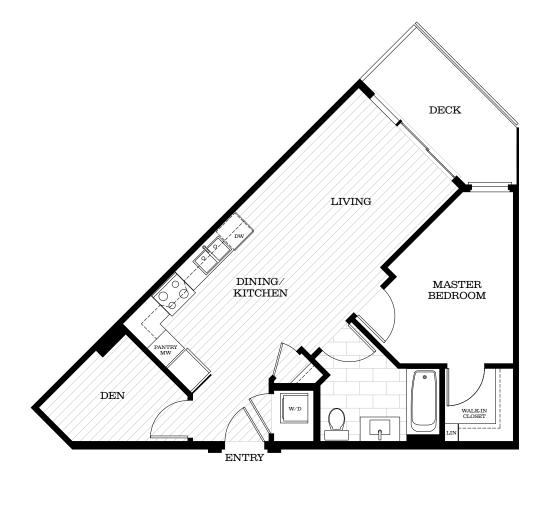
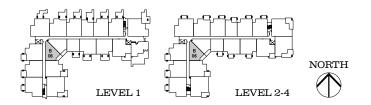


The material provided herein is for general informational purposes only and is not intended to depict as-built construction designs. The Developer reserves the right in its discretion to make changes to the floor plans, project designs, features and dimensions. Square footages are approximate and have been calculated from preliminary strata plan drawings. Actual final dimensions following completion of construction may vary from those set out herein, E.&.O.E. Marcon Lynn Valley Homes Ltd.

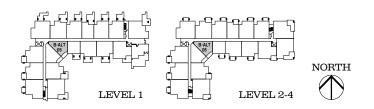






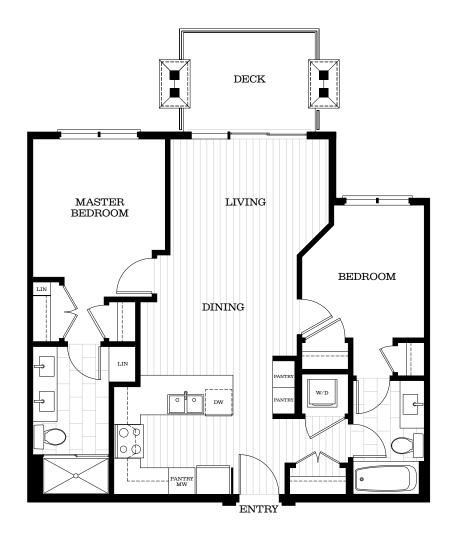


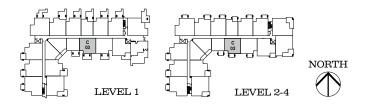




The material provided herein is for general informational purposes only and is not intended to depict as-built construction designs. The Developer reserves the right in its discretion to make changes to the floor plans, project designs, features and dimensions. Square footages are approximate and have been calculated from preliminary strata plan drawings. Actual final dimensions following completion of construction may vary from those set out herein. E&.O.E. Marcon Lym Valley Homes Ltd.

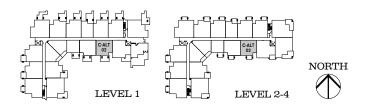






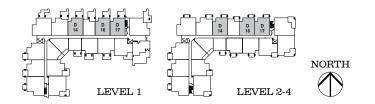




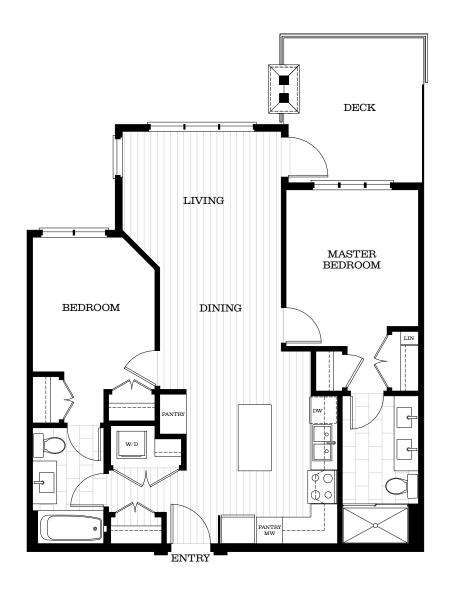


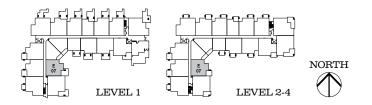




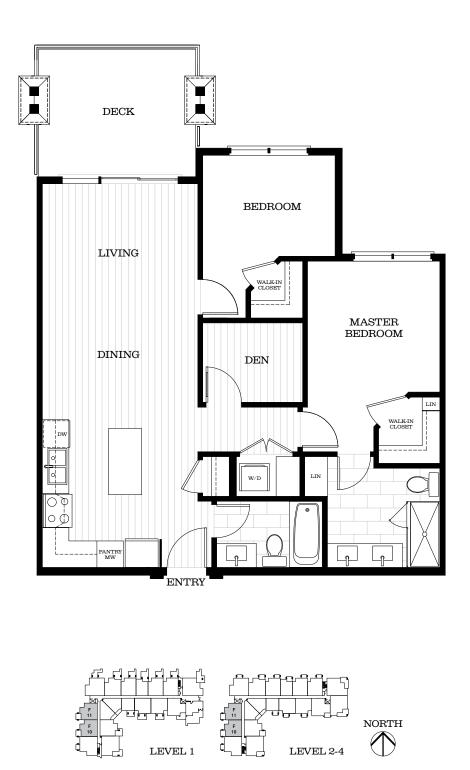






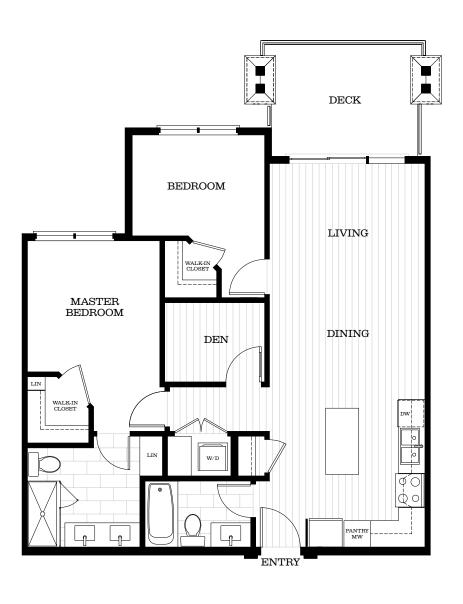


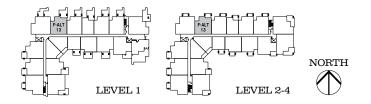




The material provided herein is for general informational purposes only and is not intended to depict as-built construction designs. The Developer reserves the right in its discretion to make changes to the floor plans, project designs, features and dimensions. Square footages are approximate and have been calculated from preliminary strata plan drawings. Actual final dimensions following completion of construction may vary from those set out herein, E.&.O.E. Marcon Lynn Valley Homes Ltd.



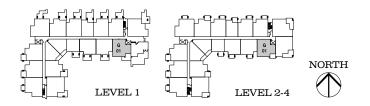




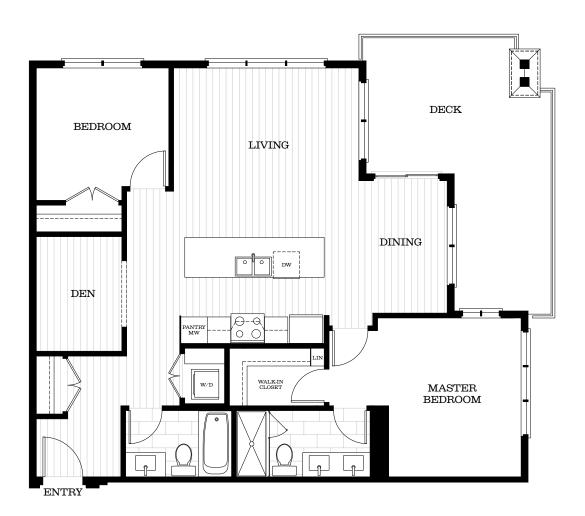
The material provided herein is for general informational purposes only and is not intended to depict as-built construction designs. The Developer reserves the right in its discretion to make changes to the floor plans, project designs, features and dimensions. Square footages are approximate and have been calculated from preliminary strata plan drawings. Actual final dimensions following completion of construction may vary from those set out herein, E.&.O.E. Marcon Lynn Valley Homes Ltd.

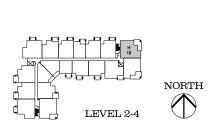






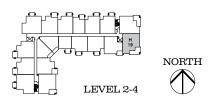














2 BEDROOM + DEN 1044 SQ. FT. + 314 SQ.FT. PATIO

